

TH

No.1 iT Distributor in Thailand TRUSTED BY SYNNEX

# 30 Years of TRUST

By Sutida Mongkolsuthree, CEO







# Technology Update



SOURCEL FORMATION, UNTED HATCHE IS E CARLES REPLAY INTERPETINGENETWORK RETAILS IN LUCOPAT, IN REPLETANETIALS, CALWORD FACTOCOR, IN REACTING ON A REAL AND A CORRECT AND A

#### บริการพิเศษ/โปรโมชั่น การชำระเงินพ่าน QR Code ของแต่ละธนาคาร

#### ໂປຣໂມສັ່น







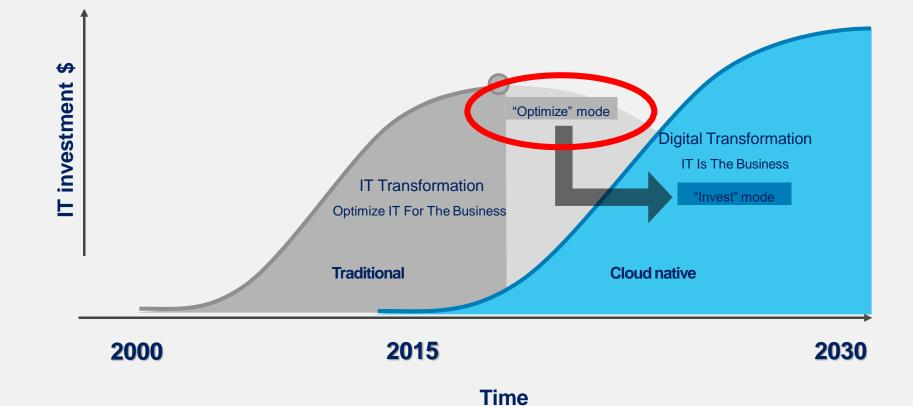


าหารอีสาน

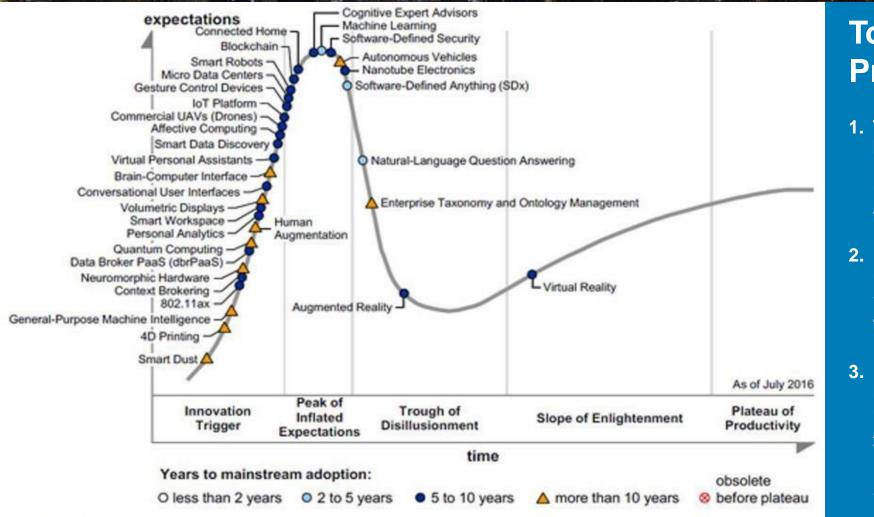
Thai PBS

## A NEW BUSINESS INVESTMENT CYCLE









Source: Gartner (July 2016)

Top 3 Priorities

1. Transparently Immersive Experiences (VR, 4D Printing, Augmented Reality)

2. Platform Revolution (IoT, Blockchain, Software Defined Anything SDx)

3. Perceptual Smart Machine Age (Machine Learning, Autonomous Vehicles, Virtual Personal Assistants, Smart Data Discovery)

## LAST 15 YEARS

# Next 15 years

IT-centric

Traditional Analytics

**Traditional Applications** 

Rigid Infrastructure

Internet

**Business-centric** 

**Prescriptive Analytics** 

**Cloud-Native Applications** 

Agile Infrastructure

Internet of Everything

## Worldwide Device Shipments by Device Type, 2016-2019 (Millions of Units)

Device Type	2016	2017	2018 (F)	2019 (F)
Traditional PCs (Desk-Based and Notebook)	220	204	193	187
Ultramobiles (Premium)	50	59	70	80
Total PC Market	270	262	264	267
Ultramobiles (Basic and Utility)	169	160	159	156
Computing Device Market	439	423	423	423
Mobile Phones	1,893	1,855	1,903	1,924
Total Device Market	2,332	2,278	2,326	2,347

Source : January 2018, Gartner, Inc.

Subscription	wireless	;	Big dat	a	Drone
Automation	AI	Sma	rt devic	es	Application
cloud			senso	or	Social me
Attache	ERNET OF TH				

IOT



ion

edia



E- commerce

Bitcoin

Be a part of **Consumer Life** 



Gaming

Tablet

 $\mathsf{VR}$ 

QR payment

Smart phone

notebook



### Stay connected with Device





#### FEAST YOUR EYES

2160 x 1200 combined resolution and 90 Hz refresh rate deliver eye-popping graphics and smooth action.





#### AGRICULTURE

## MAXIMIZE YIELDS WITH AERIAL IMAGING





#### **AGRAS MG-1S**

The Agras MG-1S integrates a number of cutting-edge DJI technologies, including the new A3 Flight Controller, and a Radar Sensing System that provides additional reliability during flight. The spraying system and flow sensor ensure accurate operations. When used with the MG Intelligent Operation Planning System and the DJI Agriculture Management Platform, a user can plan operations, manage flights in real-time, and closely monitor aircraft operating status. The MG-1S is a high performance aircraft capable of offering comprehensive solutions for agricultural care.



#### RADAR SENSING

Three high-precision, microwave radars are placed on the front slope, rear slope and the bottom of the spray tank. Radars on front and rear slopes detect the terrain, allowing the aircraft to adjust its height approximately. The downward radar then provides high-precision height. As the radars scan, the MG-1S is able to perceive the change of terrain, adjust its altitude and maintain its altitude above the crops.







### Toughpower Grand RGB 850W/750W/650W Gold



JAPANESE MADE







ÜNE



GEFORCE GTXIDE

K95 RGB PLATINUM

CORSERVE

CORSAIR

CORSAIL

YOU WANTED IT ALL. HERE IT IS.

LEARN MORE

POALUTING





# INNO3D

Our manufacturing operations have been set up since 1990 in Shenzhen, China. ISO9001:2000 CERTIFICATION



## Worldwide Smartphone Sales to End Users by Vendor in 2017 (Thousands of Units)



			2047		2010
	Vendor	2017 Units	2017 Market Share (%)	2016 Units	2016 Market Share (%)
	Samsung	321,263.3	20.9	306,446.6	20.5
	Apple	214,924.4	14.0	216,064.0	14.4
	Huawei	150,534.3	9.8	132,824.9	8.9
-	OPPO	112,124.0	7.3	85,299.5	5.7
	Vivo	99,684.8	6.5	72,408.6	4.8
	Others	638,004.7	41.5	682,915.3	45.7
	Total	1,536,535.5	100.0	1,495,959.0	100.0

Source : January 2018, Gartner, Inc.



## **HUAWEI P20 PRO**





## ULTIMATE PERFORMANCE

HUAWEI

LEICA

HUAWEI

## HUAWEI Mate10 Pro

CO-ENGINEERED WITH

Leica

WORLD'S FIRST KIRIN AI

TRUSTED BY SYNNEX The world's first Kirin AI processor brings you a faster, stronger, and seamless smartphone experience.

Designed to bring your vision to life: Enjoy an immersive viewing experience with HDR 10 technology.

18:9			Ô	
HUAWEI FullView	lconic	Advanced	Water	
Display	Design	Material	Resistant	

Full day use for heavy duty users with smart battery management.\*

	۲	*	
4000mAh*	Smart Power	HUAWEI	TŨV
	Management	SuperCharge	Safety Certified



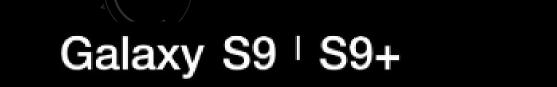




#### MAKE EVERY SHOT A COVER SHOT




My pocket studio



The Camera. Reimagined.





Augmented

Reality

AP and RAM

#### สลับแอปพลิเคชันได้อย่างรวดเร็ว

เล่นกม ดูวิฉีโอ หรือส่งข้อความขณะดูก่ายกอดชด ไม่ว่าจะก่าอไรก็ทำได้อย่าง ธวดเร็อ เละละดวกด้วยการกำงามร่วมกับของหน่วยประมวลพล และ RAM ที่มี ประสิทธิภาพ

## Galaxy Note8 Do more with the highperforming phone









COMPACT DESIGN-

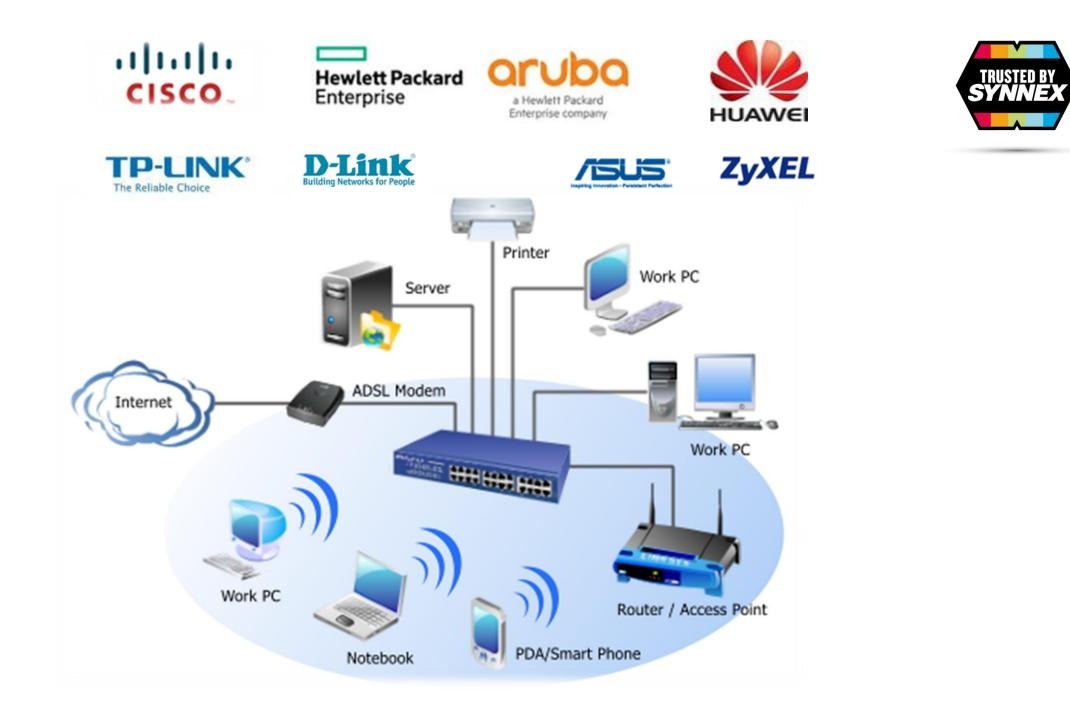
12mm 37

SUPPORT INTERACTING WITH CAMERA AND SIREN

20







## Simply Better Connections



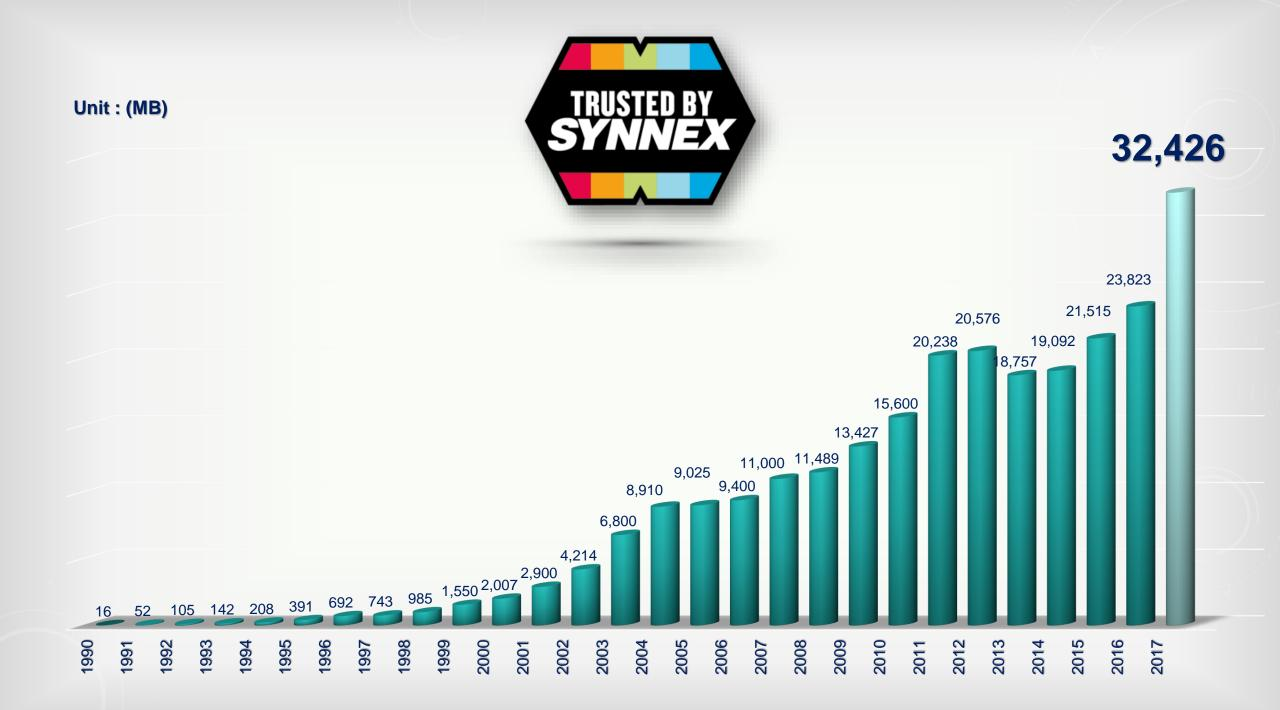


 Control Room
 Digital Signage
 Video Extension
 Class Room



# 2017 Performance Sustainable growth

**SYNNEX** 







+ 8,603 MB from 2016 / + 36.11% (YoY%)

#### $\bullet \bullet \bullet \bullet \bullet$

# Net profit 2017 623 MB

+ 217 MB from 2016 / + 53.30% (YoY%)



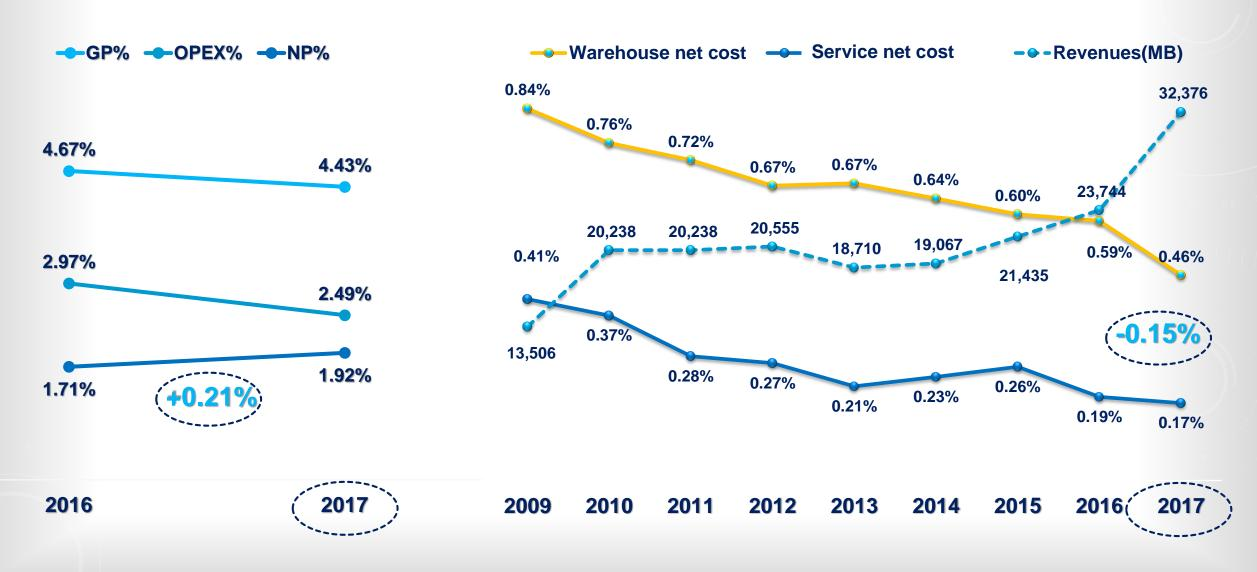
# Financial Performance



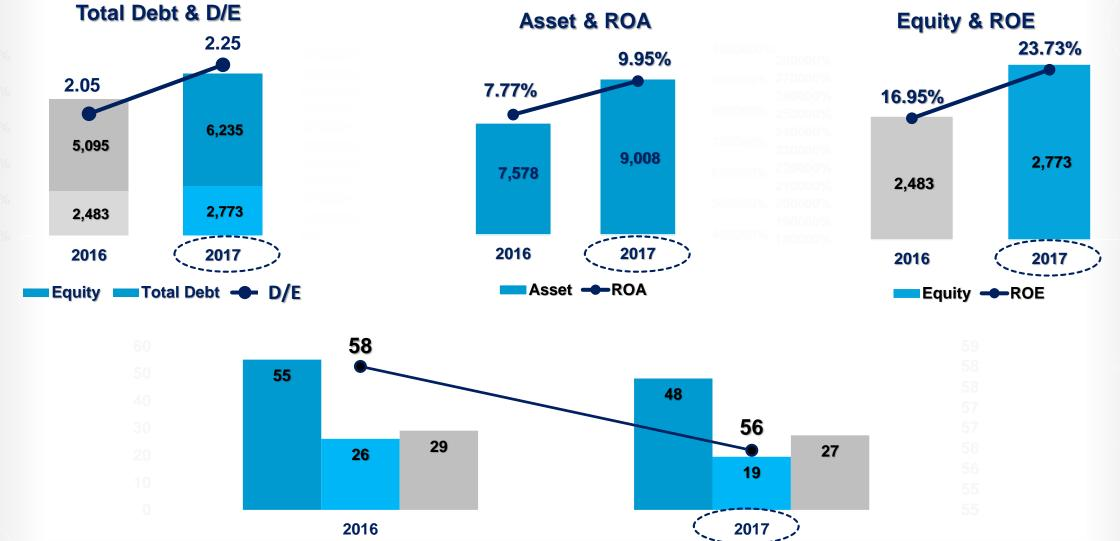
Linit - MD	Quarter		<b>M</b> - <b>M</b> 0/	YTD		<b>V</b> - <b>N</b> 0/
Unit : MB	Q4/2017	Q4/2016	YoY%	2017	2016	YoY%
Sales	7,937.36	7,178.85	10.57%	32,426.01	23,823.30	36.11%
COGS	(7,569.18)	(6,862.94)	(10.29%)	(30,990.54)	(22,710.04)	(36.46%)
Gross Profit	368.18	315.91	16.55%	1,435.47	1,113.26	28.94%
GP% (W/O Other Income)	4.64%	4.40%	0.24%	4.43%	4.67%	(0.24%)
Other Incomes	18.14	12.39	46.48%	56.59	41.58	36.09%
Operating Expenses	(214.18)	(190.85)	+12.22%	(808.72)	(706.53)	+14.46%
OPEX%	2.70%	2.66%	0.04%	2.49%	2.97%	-0.48%
EBIT	172.15	137.45	25.25%	683.34	448.31	52.43%
EBIT%	2.17%	1.91%	0.26%	2.11%	1.88%	0.23%
Financial Cost	(14.35)	(7.85)	+82.79%	(56.61)	(25.26)	+124.09%
EBT	157.79	129.59	21.76%	626.73	423.05	48.15%
Tax	(29.95)	(27.31)	+9.69%	(144.61)	(100.82)	+43.44%
Norm. Profit	127.84	102.28	24.98%	482.12	322.23	49.62%
Fx gain/(loss)	30.33	15.91	90.63%	126.17	84.70	48.96%
Net Profit	164.06	118.20	38.80%	623.84	406.93	53.30%
Net Profit%	2.07%	1.65%	0.42%	1.92%	1.71%	0.21%
Outstanding Shares	770.33	770.33		770.33	770.33	
EPS	0.21	0.15	38.80%	0.81	0.53	53.30%

## Ratios & Cash Cycle (Days)





## **Ratios & Cash Cycle (Days)**



-Average payment period

-Average collection period

-Average age of inventory -----Cash Cycle

SYNNEX

RUSTED BY SYNNE

## **Dividends and Share Information**

#### $\bullet \bullet \bullet \bullet \bullet$

Re.1 IT Distributor in The TRUSTED BY SYNNEX

Dividend Policy: Policy of paying a minimum of 40% of net profit after tax, after reserve required by laws and other reserves.







# "Value Added IT Distributor"

## Valuable resources Serving every digital trends

## **Growing Together**

- Competency & 180 Evaluation
- Training Programs
- Career path
- Job rotation
- Super Synnex

## Happy Workplace

People

- Renovated Office
- EJIB 2
- Welfare
- Reward Point Program
- Unity Game /Synnex Talk#2









Synnex Care **J** 1251

x.co.th

**SYNNEX** 

**f** synnexthailand

@synnexthailand

Rwww.synnex.co.th





#### loT

Smart home solution.

Total Solution Service

for industry 4.0

Automation & Censoring

Global IoT Market Size 457 Billion US\$ in 2020 (Source : GrowthEnabler)

- APAC total cloud services spend 2020: **US\$39.3 billion** 2017-2020 CAGR: **26.1%** (source: Canalys estimates)
  - Cloud Software Service
  - Cloud Infrastructure Service

**Cloud Service** 

- Cloud Package Offering
- Subscription Model
- Managed Services

#### Security

APAC Security Market Size 4.9 Billion US\$ in 20217 (Source: Canalys estimates)

- Security Product
- Pre-sale & After-sale
   Support
- PRISM, engineering support

#### **Gaming & Esport**

**Global Gaming Market** 128 Billion US\$ in 2020 (Source : Global Gaming Report, Newzoo)

- Synnex E-sport Tournament
- UPC gaming market expansion
- Build up Mid to high end gaming dealer



## Ready for the future

### **Broadest Distribution Network**



Nationwide Distribution Channels 5,000+

SYNNEX

**Experienced Team** VP UPC VPs Sale & MKT SYNNEX

าย นักลงทุนสืบพันธ์



#### SYNNEX

#### WELCOME TO SYNNEX DEALER PORTAL

#### SYNNEX THAILAND PUBLIC COMPANY LIMITED.

เราคือผู้แทนจำหน่ายสินค้าจากผู้ผลิตชั้นน่าระดับโลกมากกว่า 50 ตราสินค้า มีฐานลูกค้าที่เป็นผู้ประกอบการคอมพิวเตอร์กังที่เป็น ร้านค้าปลีก คำส่งที่วประเภศ



สินค้าแนะนำ



Huawei P10 Plus MAKE EVERY SHOT A COVER SHOT





สมัครเป็นตัวแทนจำหน่าย ระยะวะองค์แดง ₩ On-line Purchase

Promotional News Updates

Download product and service information

Sales history and Order status

Product repair status

S Invoice, CN and Payment details.





MVEX SERVICE CENTERS & NATIONWIDE Service Partners Synnex Care's Hotline Number: 1251



Synnex Care 1251

# Everything as a <u>Service</u>



Service Center	2016	2017
BKK Station	5	5
Upcountry Station	6	6
UPC Service Partner	60	60
Huawei Service Center (By Synnex)	1	8
Huawei Service Point (Operated by Synnex)	2	2
Total	74	81



MYEX SERVICE CENTERS & NATIONWIDE Service Partners Synnex Care's Hotline Number: 1251



Synnex Care 1251

# Everything as a <u>Service</u>



# **Financial Service** Serving Partner's Growth

TRUSTED BY SYNNEX

Sale Target Credit Matching Credit Facilities Credit Term Assignment of Proceeds Installment Program Process Improvement

Credit Control



"Aligning"

# **Bad Debt 2017**





2014
------



2016

2017/ DEC

Year	Revenue	AR	Bad Debt	Bad Debt(%)
	(KBAHT)	(Days)	(KBAHT)	of Revenue
2016	23,909,952	54	11,672	0.05
2017	32,649,056	48	14,107	0.04





# Focus on IMPACT

Process Improvement Technology & Innovation Internal Application Delivery Success Rate

# **Operation Excellence**

# 2017 Average Units Sold

Daily : 67,000 Units monthly : 1.5 Million Units Yearly : 17.7 Million Units

#### "Shipping within half day in BKK And shipping within next day in UPC"






#### Infrastructure

- Since 2007, Automatic Storage and Retrieval System (ASRS) has proven drastic improvement in operation efficiency
- In-house ERP under Microsoft
   Dynamics AX platform
   integrating the entire workflow of operational software









Y2013

Y2014

Y2015

Y2016

Y2017



# **RUST** Sustainability

SYNNEX

#### **Stakeholder**

Vendor .Dealer . End-user . Employee . Investor . Society Collaboration

Synnex Empire

Synergy

TKS, TBSP Prism, PT Automation BAF, Indochina



# THANK YOU

© 2015 Synnex (Thailand) Public Company Limited.

SYNNEX

TRUSTED BY

Think IT Restorior Parto

ப

TRUSTED BY

(1)